

innovative products and solutions from the construction experts

Sept 15 - Oct 31, 2014



ICC-ES approved

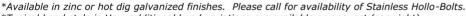
for compliance with the International Building Code®



ICC-ES has published Evaluation Report ESR-3330 for designing Hollo-Bolt connections to LRFD and ASD methods. This assures both building officials and the wider building industry that Lindapter's 'Original Expansion Bolt for Structural Steel' meets I-Code requirements. Download the full Evaluation Report today at www.edgecs.com or from the ICC-ES website: www.icc-es.org/Reports/pdf_files/ESR-3330.pdf



•		
ITEM NUMBER	GENERAL SIZE	CLAMPING RANGE
LDLHBM08#1	5/16"	1/8" - 7/8"
LDLHBM08#2	5/16"	7/8" - 1-5/8"
LDLHBM08#3	5/16"	1-5/8" - 2-3/8"
LDLHBM10#1	3/8″	1/8" - 7/8"
LDLHBM10#2	3/8″	7/8" - 1-5/8"
LDLHBM10#3	3/8″	1-5/8" - 2-3/8"
LDLHBM12#1	1/2″	1/8" - 1"
LDLHBM12#2	1/2″	1" - 1-13/16"
LDLHBM12#3	1/2″	1-13/16" - 2-3/4"
LDLHBM16#1	5/8″	1/2" - 1-1/8"
LDLHBM16#2	5/8″	1-1/8" - 2"
LDLHBM16#3	5/8″	2" - 2-13/16"
LDLHBM20#1	3/4″	1/2" - 1-5/16"
LDLHBM20#2	3/4″	1-5/16" - 2-3/8"
LDLHBM20#3	3/4″	2-3/8" - 3-3/8"



^{*}Typical head style is Hex, additional head variations are available on request (see right).



SPOKANE 1503 E. Riverside Ave. Spokane, WA 99202 (509) 535-9841 (800) 348-4808 (509) 534-3139 (Fax)

YAKIMA 812 E. Mead Yakima, WA 98903 (509) 248-1144 (509) 575-4696 (Fax)



EUGENE 490 S. Bertelsen Eugene, OR 97402 (541) 342-3641 (800) 944-0165 (541) 343-1753 (Fax)

MEDFORD 1789 Sage Rd. Medford, OR 97501 (541) 779-0187 (800) 871-3919 (541) 773-4599 (Fax)

BILLINGS 120 Moore Lane Billings, MT 59101 (406) 248-7196 (406) 248-7269 (Fax)

105 Warren Ave. Gillette, WY 82716 (307) 682-8522 (800) 670-6851 (307) 682-8576 (Fax)





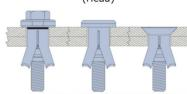
BOISE 2000 Century Way Boise, ID 83709 (208) 377-0158 (800) 528-5118 (208) 377-0978 (Fax)

IDAHO FALLS 760 W. Broadway Idaho Falls, ID 83402 (208) 522-7082 (208) 529-5456 (Fax)



lindapte

Countersunk Flush Fit Hexagonal (Head)







Item #MKAV02E Hole Saw Kit, 8 Pc

Bi-Metal hole saw electrical kit. High speed steel cutting edge with a hardened steel backer. Positive rake, variable pitch teeth. Teeth per inch 4/6.

Features: Contains pipe tap sizes for pipe through 2" Saws (1 each): 7/8", 1-1/8", 1-3/8",1-3/4", 2" & 2-1/2"

Additional Hole Saw Kits In Stock!

Item #MKAV04P: 3/4" - 2-1/4" **569.00**

Item #MKAV08E: Up to 4"





Bi-Metal Hole Saw Kit, 8 Pc \$95.00

Bi-Metal hole saw electricians kit. Improved control of the cutting process with excellent chip clearing capacity. 7/8", 1-1/8", 1-3/8", 1-3/4", 2" & 2-1/2" saws

Features: More teach, deeper gullets that result in better cutting action and material removal, and a new tooth form that maximizes penetration into the material being cut. Cutting depth is suitable for professional users.

Advanced Edge Technology

CALL FOR A DEMO






Item #: HGHMD904C Portable Magnetic Drill Press Rear positioned controls are easily accessible and ergonomically designed. Feed handles can be easily switched to either side. Safety switch indicator tells the operator when the lift sensor is engaged.



Item #: HG-12002 Rotabroach Magnetic Drill Cutter Kit Patented Hougen Edge Geometry: Provides faster, smoother cuts, with less chatter. Ground and Fully Fluted providing better chip evacuation, requires less HP and offers better performance in deeper holes. Series 2-Inch D.O.C.









KN127 Knaack Saddle Box

Extra Wide Extra Deep -24"H x 20 1/4"W x 71 1/4"L

18 1/2"H x 27 1/2"W x 71 1/4"L

KN116 Knaack Saddle Box

Spokane (509) 535-9841

Billings (406) 248-7196

Gillette (307) 682-8522





Kett: 18 Gauge Double Cut Shear

Item #: **KEKD-400** Cuts over 300 inches per minute. Replaceable Shear Blades. Pistol grip electric motor.



PKE6021 Center Blzde PKE6022L Left Blade PKE6022R Right Blade Replacement Blades



Fiber Cement Shears

Item #: KEKD-1493 For cement board up to 1/2" thick. Variable cutting speeds up to 2500RPM



29-Piece Drill Bit Set Item #: TR99803

1/16" to 1/2" (1/64" increments). Black oxidized finish, Flute type twist, Type jobbers length for Heavy Duty use.





On all Vise-Grip products at Edge Construction Supply! Many models to choose from!

Boise

(208) 377-0158

Eugene (541) 342-3641

Idaho Falls (208) 522-7082

Medford (541) 779-0187

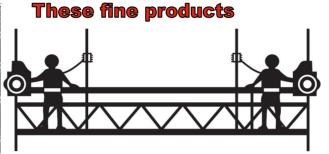
Yakima (509) 248-1144

Are you are looking for multi-person platforms, single person cages or Bosun chairs to help you access something?



At Edge We Rent - Repair - Sell














Edge has a large stock of Molds & Weld Metals

Endless Connection Options



Contact your Edge Sales Rep for all vour CADWELD Connection Possibilities!

Visit EDGE's Repair Department



For more information on repairs contact us at:

repair@edgecs.com

509-535-9841



Edge Construction Supply offers a complete repair department with factory-trained technicians servicing virtually all makes of equipment. We understand what you have invested in your tools and know that machines need attention, service and maintenance for optimum performance year in and year out. We accomplish quick turnaround and efficient tracking of our customers' tool repairs from start to finish. As always, we repair, stock, and service parts for our extensive tool and equipment inventory.

FREE estimates and quick turn-a-round times

Now is the time to get your Heaters repaired!



6 x 120 V Receptacles (20A)

1 x 240 V Receptacle (30A)

1 120/240 V Receptacle (60A)

When you need Power Go for the BIG DOG!!!

Item #: WGWL12000HE

Specs

- 120/240 Volt
- 90/45 amps
- 5 hp Honda
- 9 Hr run time
- Electric Start
- 3 year warranty



Dawson Channel Socket Item #: CNCSM12E For 1/2" HDWE, Deep Strut.



Item #: W5B 5 Gal Bucket .070 wall thickness





www.edgecs.com

★ CFK606-217: 24 Person 1st Aid BBP...... \$49

★ Blood Born Pathogen Kit!



COL09022-88-02 "Y" Adapter 20A Twist to Lock

COL09019-88-02 "W" Adapter 15A



COL26020-008-6 GFCI Adapter 20A 2 ft, Triple Tap



Connectors DW1547 (female) & DW1447 (Male) Additional Styles in Stock

Power Receptacle



Extension Cord "Y" & "W" Connectors: STW Jacket, 12 gauge, 3 conductor, 20A locking ends. Choose a 2 outlet or 3 outlet adapter.



Extension Cords

COL02588-00-02: 50 ft COL02589-00-02: 100 Ft

Vinyl jacket resists moisture, Three conductor lighted end. Meets OSHA requirements for outdoor use

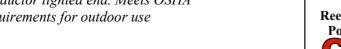




Reelcraft Light Duty Power Cord Reels



Reelcraft Heavy Duty Power Cord Reels





www.edgecs.com

Sumner leads the pack with a comprehensive line of Jack Stand products and offers the best selection of Roll Stands and head options in the industry



SU780375

\$86⁹⁹

SU780376







Heavy Duty Hi Jack Stands
The heavy Duty Jack is the first commercially produced jack stand constructed of rugged 1" steel tubing. 2500 lb capacity

Fold-A-Jack
Folds up for storage ease. 1" square tube base construction.
2500 lb capacity

SU781300

Max Jax
Optional Casters enable
pipe to be easily
wheeled around.
2500 lb capacity

SU781403

Pro Roll
Adjustable Height of 29" to 43".
Leveling on either side of stand
Wheels "trued" for even pipe

rotation. 2000 lb capacity



Ultra Clamp SU781130 1-2 1/2" SU781150 2 - 6" SU781170 5 - 12" Rugged frame, built for jobsite use. Fine adjustment screws for quick fit-up.



ULTRA Qwik Clamp SU781510....1 - 2-1/2"(Sm) SU781520......2-6" (Med) SU781530......5-12" (Lg) Push button design allows for rapid action setting and fine tune threaded adjustment




Hold-E Pipe Clamp SU785000 Push button design allows for rapid action setting and fine tune



Roust-a-Bout SU780301.......15ft SU780303......25ft Moves vertically and horizontally. Ideal for job site or shop. 1500 lb capacity



Cricket
Transport 20ft pipe
lengths up to 1000 lbs.
Comes with ratchet
hold-down strap and
16" tube tires.





3/4 Ton Gantry **

Also available with 8', 10', 12' & 15' beams

Lightweight & portable, quick two-person assembly, Aluminum frames and beam, Unassisted height adjustment.

**3/4 Ton Gantry has available 10" oversized rubber tires for rooftop use.



Contractor Lift - 2100 SU783651......18 ft SU783652.....24 ft Unmatched as a good all around contractor lift. 650 lb capacity

Sumner Available for Online Purchasing Soon!



CLC: Hi-Viz Rain Gear **Polyester ANSI Class 3**

Item #: CSR111M CSR111L CSR111XL CSR111XXL

CSR111XXXL Deluxe quality ANSI-rated, 3-piece polyester rain suit in Hi-Viz lime-vellow and class 3 certified retro-reflective stripes.





CLC: Industrial Kneeling Pad Silicone Free Material Item #: CS302 - 14"x21"



Heavy Duty Leather Kneepads Professional Grade

Item #: CS313

Top grain leather with double-thick felt padding for added comfort. Adjustable leather straps with steel buckles allows you to quickly put on and take off. One size fits all

Ultraflex Non-Skid Pro Kneepads Professional Grade

Item #: CS361 Soft out shell with accordion style upper cap. One size fits all



48 Pocket Bucket Organizer Item #: CS1119 (bucket sold separately



48 Pocket-Tool Backpack Item #: CS1134



23 pocket Softside Pouch Electrical & Maintenance Item #: CS1526



Professional Gel Kneepads Item #: CSG430



Hilman Rollers - 8 Ton Riggers Kit Item #: HIKRS-8-4S

Swivel and Padded Heads with Stearing Handles



Bull Dolly Kit Item #: HIKBSD-24P 24 Ton Kit

Polyurethane Wheels will not mar concrete and most other floors. Also available with Nylon Wheels



FT Series Roller Sets HIKRS-40-SLD40 Ton Set HIKRS-60-SLD......60 Ton Set Swivel-Locking diamond steel grid tops and loose preload pads with steering bars.



Hilman - 10 Ton Toe Jacks Item #: HIHJT-10 Swivel and Padded Heads with Steering Handles



Spokane (509) 535-9841





Billings (406) 248-7196

Gillette (307) 682-8522



Boise (208) 377-0158

Idaho Falls (208) 522-7082



Eugene (541) 342-3641

Medford (541) 779-0187